

More Precision

scanCONTROL // 2D/3D Laser profile sensors



Powerful 2D/3D laser scanners with highest precision

scanCONTROL 30x0

High resolution in x- and z-axis for accurate profile measurement

Profile frequency up to 10 kHz for monitoring of dynamic processes

Innovative exposure control

For small and large measuring ranges

Also available with patented Blue Laser Technology

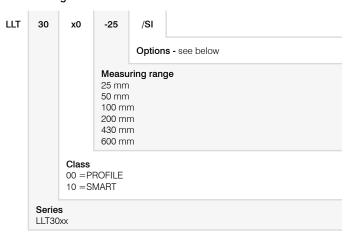
Compatible with COGNEX® VisionPro



Fast and precise 2D/3D profile measurements

The new LLT30x0 laser profile scanners provide calibrated profile data with up to 9.6 million points per second. Thanks to their high accuracy, high profile frequency and versatility, these powerful scanners are suitable for demanding measurement tasks. They measure and evaluate, e.g., angles, steps, gaps, distances and circles with high precision. These sensors also offer predefined operating modes that enable optimal results for various applications.

Article designation



Available as PROFILE and SMART versions

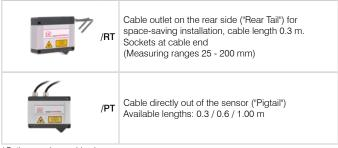
The scanCONTROL 30x0 series is available as PROFILE and SMART versions. The PROFILE scanners provide calibrated profile data that can be further processed on a PC with software evaluation provided by the customer. The 3DInspect software allows for the scanCONTROL sensors to be used also for 3D evaluations.

SMART scanners operate autonomously and provide selected measurement values. The scanCONTROL 30x0 series supports all SMART functions and programs that are set in the scanCONTROL Configuration Tools software and directly stored in the internal controller.

Laser options*

•				
	/SI	Hardware switch-off of the laser line		
	/3R	Increased laser power (class 3R) e.g., for dark surfaces		
	/BL	Blue laser line (405 nm) for (semi-) transparent, red-hot glowing and organic materials (Measuring ranges 25 - 100 mm)		

Cable outlet options*



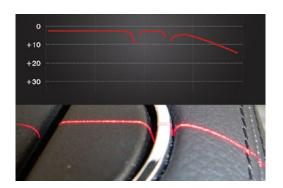
^{*}Options can be combined

Accessories from page 42

Innovative exposure control to master difficult surfaces

On inhomogeneous or dark surfaces, the HDR (High Dynamic Range) data acquisition mode and the improved auto exposure optimizes the measurement results.

In HDR mode, the rows of the sensor matrix are exposed differently but at the same time which avoids time offsets between the recordings. This is how moving objects can be detected reliably. The areas for auto exposure can be selected individually.



High resolution

High dynamic range

High speed

Fast measurement results with operation modes

Choose from three predefined operating modes for your specific measurement task: "High-Resolution" for maximum precision, "High Dynamic Range" for optimal profile detection on difficult surfaces and "High Speed" for ultra-fast measurements.



Large measurement area up to 600 x 600 mm


The scanCONTROL 30x2 laser scanners are now also available with a large measuring field up to 600 x 600 mm. This allows large measuring objects to be detected with high accuracy.



Application examples



Planarity of coated battery film



Assembly monitoring of battery packs



Inline 3D inspection of tire geometry

High performance laser scanner

scanCONTROL 30x0

Model		LLT 30x0-25	LLT 30x0-50	LLT 30x0-100	LLT 30x0-200	
Available laser type		Red Laser Blue Laser	Red Laser Blue Laser	Red Laser Blue Laser	Red Laser	
Measuring range	Start of measuring range	77.5 mm	105 mm	200 mm	200 mm	
	Mid of measuring range	85 mm	125 mm	270 mm	310 mm	
	End of measuring range	92.5 mm	145 mm	340 mm	420 mm	
	Height of measuring range	15 mm	40 mm	140 mm	220 mm	
Extended measuring range	Start of measuring range	-	-	190 mm	160 mm	
	End of measuring range	-	-	360 mm	460 mm	
		1.5 <i>µ</i> m	3 <i>µ</i> m	9 μm	26 μm	
Line linearity 1) 2)		±0.01 %	±0.0075 %	±0.006 %	±0.012 %	
	Start of measuring range	23.0 mm	43.3 mm	75.6 mm	130 mm	
Measuring range	Mid of measuring range	25.0 mm	50.0 mm	100 mm	200 mm	
3 0	End of measuring range	26.8 mm	56.5 mm	124.4 mm	270 mm	
Extended	Start of measuring range	-	-	72.1 mm	100 mm	
measuring range	End of measuring range	-	-	131.1 mm	290 mm	
Resolution			2,048 point			
Profile frequency		up to 10,000 Hz				
Interfaces	Ethernet GigE Vision	Output of measurement values Sensor control Profile data transmission				
	Digital inputs	Mode switching Encoder (counter) Trigger				
	RS422 (half-duplex) ³⁾	Output of measurement values Sensor control Trigger Synchronization				
Output of measurement va	lues	Eth	•	RS422 (ASCII / Modbus RTU) ch signal 4)		
Control and display elemen	nts		3x color LEDs for las	er, data and error		
		≤ 10 mW		≤ 12 mW		
		Standard: laser class 2M, semiconductor laser 658 nn		miconductor laser 658 nm		
	Red Laser	≤ 30 mW		≤ 50 mW		
Light source		Option: laser class 3R, semiconductor laser 658 nm				
		· ≤ 10 mW -				
	Blue Laser	ser Standard: laser class 2M, semiconducto		laser 405 nm	-	
	Laser switch-off	via software, hardware switch-off with /SI option				
Aperture angle of laser line		23°	28°	30°	45°	
Permissible ambient light	(fluorescent light) 1)		10,000	O lx		
Protection class (DIN EN 6	0529)	IP67 (when connected)				
Vibration (DIN EN 60068-2-	-27)		2 g / 20	500 Hz		
Shock (DIN EN 60068-2-6)		15 g / 6 ms				
	Storage	-20 +70 °C				
Temperature range	Operation	0 +45 ℃				
Weight		415 g (without cable)				
Supply voltage		11 30 VDC, nominal value 24 V, 500 mA, IEEE 802.3af class 2, Power over Ethernet (PoE)				

Based on the measuring range; measuring object: Micro-Epsilon standard object
 According to a one-time averaging over the measuring field (2,048 points)
 RS422 interface, programmable either as serial interface or as input for triggering/synchronization
 Only with 2D/3D Output Unit
 Only with 2D/3D Gateway

Model		LLT 30x0-430	LLT 30x0-600	
Available laser type		Red Laser	Red Laser	
	Start of measuring range	330 mm	530 mm	
Measuring range	Mid of measuring range	515 mm	770 mm	
	End of measuring range	700 mm	1010 mm	
	Height of measuring range	370 mm	480 mm	
Extended measuring range	Start of measuring range	330 mm	450 mm	
	End of measuring range	720 mm	1050 mm	
		12 <i>µ</i> m	15 <i>µ</i> m	
Line linearity 1) 2)		±0.0032 %	±0.0031 %	
	Start of measuring range	324 mm	456 mm	
Measuring range	Mid of measuring range	430 mm	600 mm	
Measuring range	End of measuring range	544 mm	762 mm	
		324 mm	408 mm	
Extended measuring range	Start of measuring range End of measuring range	560 mm	408 MM	
Pacalution	Life of measuring range			
Resolution		2,048 points/profile		
Profile frequency		up to 10,000 Hz		
Interfaces	Ethernet GigE Vision	Output of measurement values Sensor control Profile data transmission		
	Digital inputs	Mode switching Encoder (counter) Trigger		
	RS422 (half-duplex) 3)	Output of measurement values Sensor control Trigger Synchronization		
Output of measurement values		Ethernet (UDP / Modbus TCP); RS422 (ASCII / Modbus RTU) analog ⁴⁾ ; switch signal ⁴⁾ PROFINET ⁵⁾ ; EtherCAT ⁵⁾ ; EtherNet/IP ⁵⁾		
Control and display elements		3x color LEDs for laser,	data and error	
		≤ 26 mW		
		Standard: laser class 2M, semiconductor laser 660 nm		
Light source	Red Laser	≤ 100 mW		
		Option: laser class 3R, semiconductor laser 660 nm		
	Laser switch-off	via software, hardware switch-off with /SI option		
Aperture angle of laser line		60 °		
Permissible ambient light (fluorescent light) 1)		5,000 lx		
Protection class (DIN EN 60529)		IP67 (when connected)		
Vibration (DIN EN 60068-2-27)		2 g / 20 500 Hz		
Shock (DIN EN 60068-2-6)		15 g / 6 ms		
Towns and my	Storage	-20 +70 °C		
Temperature range	Operation	0 +45 °C		
Weight		2630 g (without	cable)	
Supply voltage		11 30 VDC, nominal value 24 V, 500 mA, IEEE 802.3af class 2, Power over Ethernet (PoE)		
Connections		Sockets, cable outlets	on top (/PT)	

<sup>Based on the measuring range; measuring object: Micro-Epsilon standard object
According to a one-time averaging over the measuring field (2,048 points)
RS422 interface, programmable either as serial interface or as input for triggering/synchronization
Only with 2D/3D Output Unit
Only with 2D/3D Gateway</sup>

Options

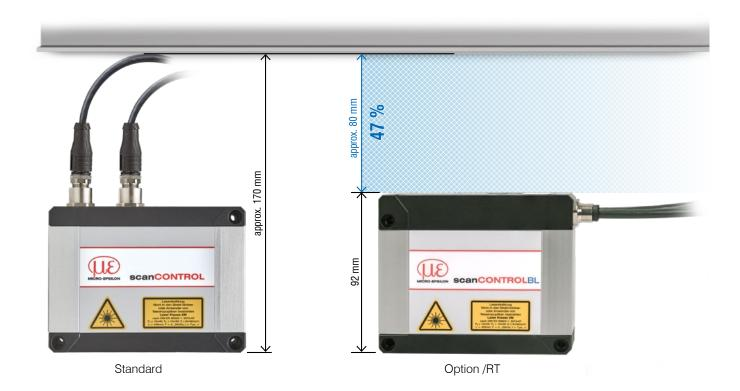
scanCONTROL 30xx

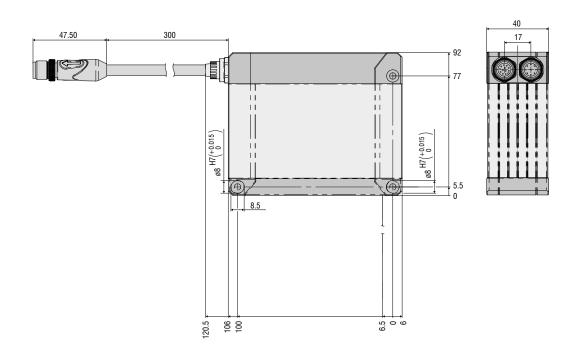


Option /RT = "Rear Tail"

Cable outlet on the rear side ("Rear Tail") for space-saving installation

- Available for the measuring ranges from 25 to 200 mm
- 30 cm pigtail
- Reduces the installation height by 47%



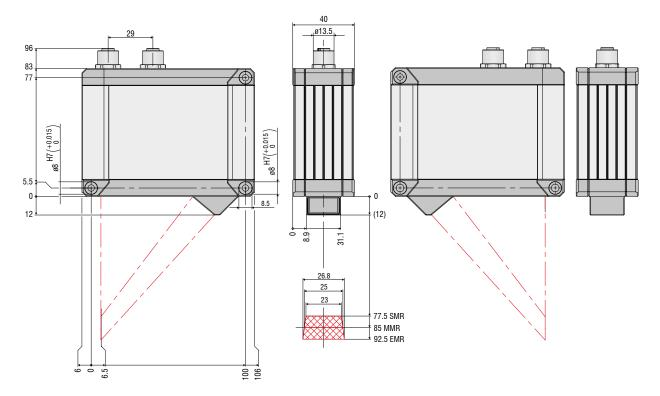


Dimensions and measuring ranges

scanCONTROL 30xx

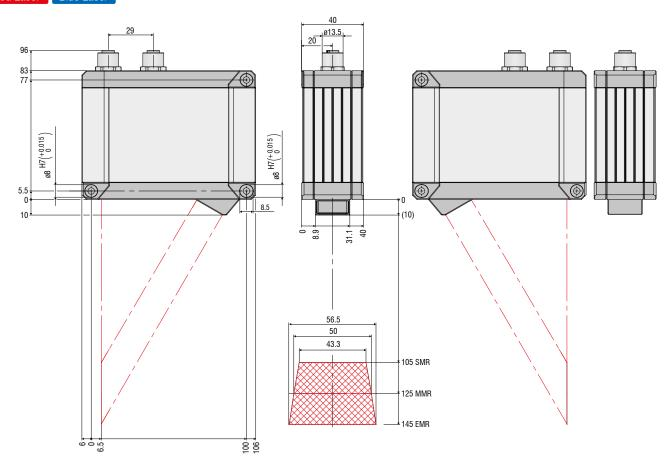
LLT30x2-25 / LLT30x0-25

Red Laser Blue Laser



LLT30x2-50 / LLT30x0-50

Red Laser Blue Laser

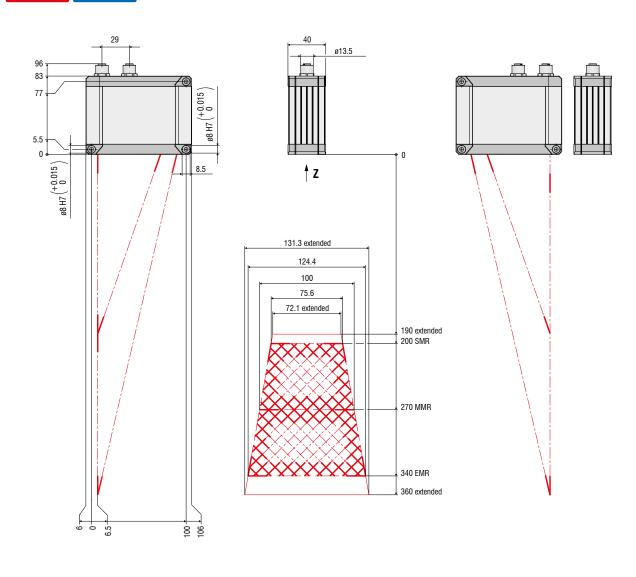


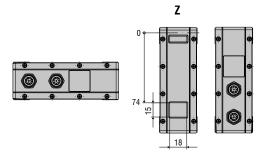
Dimensions and measuring ranges

scanCONTROL 30xx

LLT30x2-100 / LLT30x0-100

Red Laser Blue Laser

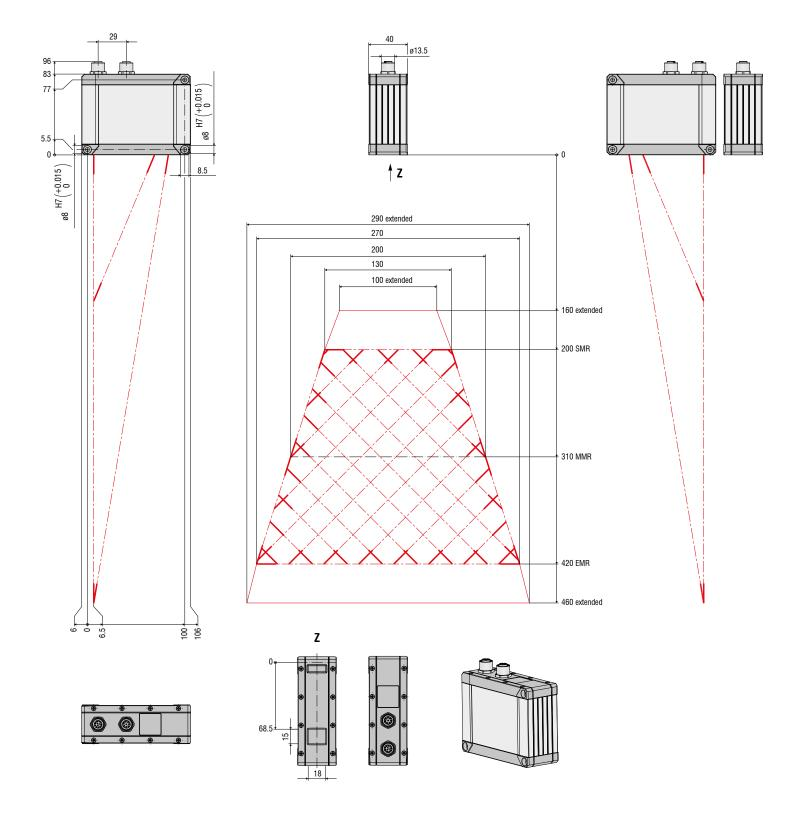






LLT30x2-200 / LLT30x0-200

Red Laser



Sensors and Systems from Micro-Epsilon



Sensors and systems for displacement, position and dimension



Sensors and measurement devices for non-contact temperature measurement



Measuring and inspection systems for quality assurance



Optical micrometers, fiber optics, measuring and test amplifiers



Color recognition sensors, LED Analyzers and inline color spectrometers



3D measurement technology for dimensional testing and surface inspection

