


# More Precision

## confocalDT // Confocal chromatic sensor system



## Light-intensive controller for high speed measurements confocalDT IFC246x





The confocalDT 2465 and 2466 controllers enable fast, high-precision distance and thickness measurements up to 30 kHz. The controllers are available as a single- or dual-channel variant. Using a special calculation function, the confocalDT 2466 dual-channel version evaluates both channels. Measurement acquisition is synchronous and can be carried out while exploiting the full measuring rate for both channels.

Available as a standard version for distance and thickness measurements as well as a multi-peak version, the controllers are compatible with all sensor types of the IFS series. The multi-peak models are used for the thickness measurement of up to 5 transparent layers.

Due to a user-friendly web interface, no additional software is necessary to configure the controller and the sensors. Data output is via Ethernet, EtherCAT, RS422 or analog output. Optionally available interface modules enable the data to be output also via PROFINET or EtherNet/IP.

#### High luminous intensity for challenging measuring objects

A controller version with high light intensity is available for measuring low-reflecting objects. Especially with tilted or dark surfaces, the enhanced light intensity increases the proportion of reflected light and enables stable measurements.



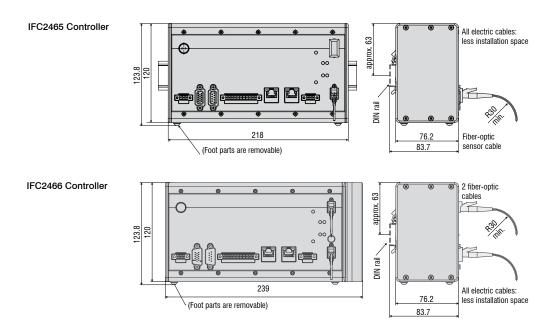
Settings are made via the web interface. For thickness measurements, materials are stored in an expandable materials database.

Model		IFC2465	IFC2465MP	IFC2466	IFC2466MP	
	Ethernet/EtherCAT		1	nm		
Resolution	RS422		18	bit		
	Analog	16 bits (teachable)				
Measuring rate		continuously adjustable from 100 Hz to 30 kHz				
Linearity		typ. $< \pm 0.025$ % FSO (depends on sensor)				
Multi-peak measure	ement	1 layer	5 layers	1 layer	5 layers	
Light source		inter	nal white LED; high-power LED	for variant with double light inte	nsity	
No. of characteristic	curves	up to 20 characteristic curves for different sensors per channel, selection via table in the menu				
Permissible ambien	t light 1)		30,0	000 lx		
Synchronization			у	es		
Supply voltage			24 VDC	C ±15 %		
Power consumption	1		approx. 10 W; approx. 20 W w	ith double light intensity option		
Signal input		sync-in / trig-in; 2x encoders (A+, A-, B+, B-, index) or 3x encoders (A+, A-, B+, B-)				
Digital interface		Ethernet / EtherCAT / RS422 / PROFINET <sup>2)</sup> / EtherNet/IP <sup>2)</sup>				
Analog output		Current: 4 20 mA; voltage: 0 10 V (16 bit D/A converter)				
Switching output		Error1-Out, Error2-Out				
Digital output		sync-out				
	Optical	pluggable optical fiber via E2000 socket, length 2 m 50 m, min. bending radius 30 mm				
Connection	Electrical	3-pin supply terminal strip; encoder connection (15-pin, HD-sub socket, max. cable length 3 m, 30 m with external encoder supply); RS422 connection socket (9-pin, Sub-D, max. cable length 30 m); 3-pin output terminal strip (max. cable length 30 m); 11-pin I/O terminal strip (max. cable length 30 m); RJ45 socket for Ethernet (out) / EtherCAT (in/out) (max. cable length 100 m)				
Installation		Free-standing, DIN rail mounting				
Tomporatura ranga	Storage	-20 +70 °C				
Temperature range	Operation	+5 +50 °C				
Shock (DIN EN 600	68-2-27)	15 g / 6 ms in XYZ axis, 1000 shocks each				
Vibration (DIN EN 60068-2-6)		2 g / 20 500 Hz in XYZ axis, 10 cycles each				
Protection class (DIN EN 60529)		IP40				
Material		Aluminum				
Weight		approx. 1.8 kg approx. 2.25 kg				
Compatibility		compatible with all confocalDT sensors				
No. of measurement channels <sup>3)</sup>		1 2				
Control and indicator elements		Multifunction button (two adjustable functions and reset to factory setting after 10 s); 5x LEDs for intensity, range, status and supply voltage				
			ox LEDS for intensity, range	s status and supply voltage		

FSO = Full Scale Output

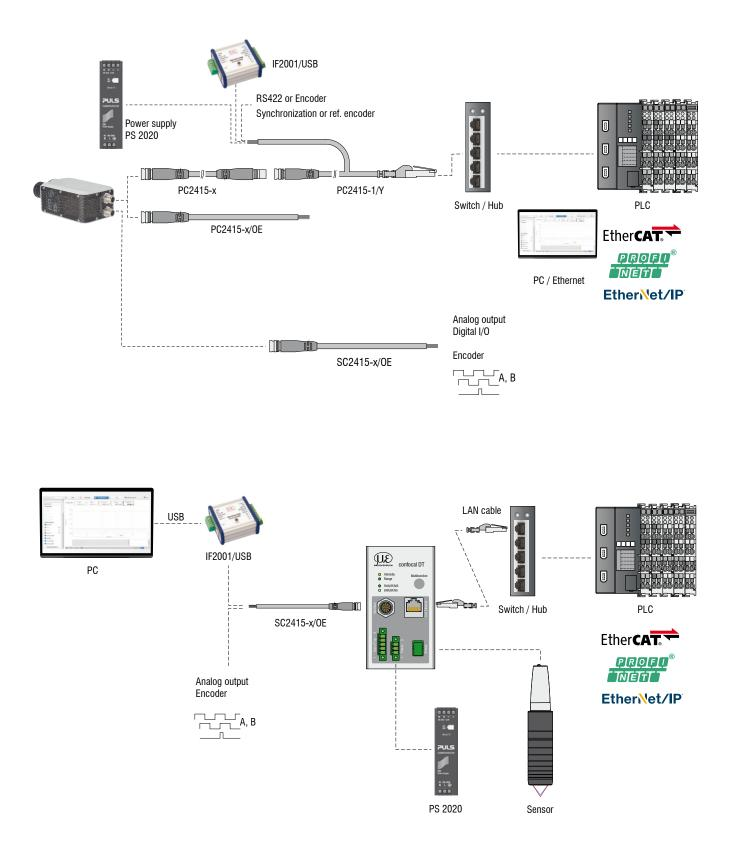
<sup>1)</sup> Illuminant: light bulb <sup>2)</sup> Connection via interface module (see accessories)

<sup>3)</sup> No loss of intensity and linearity due to two synchronous measurement channels



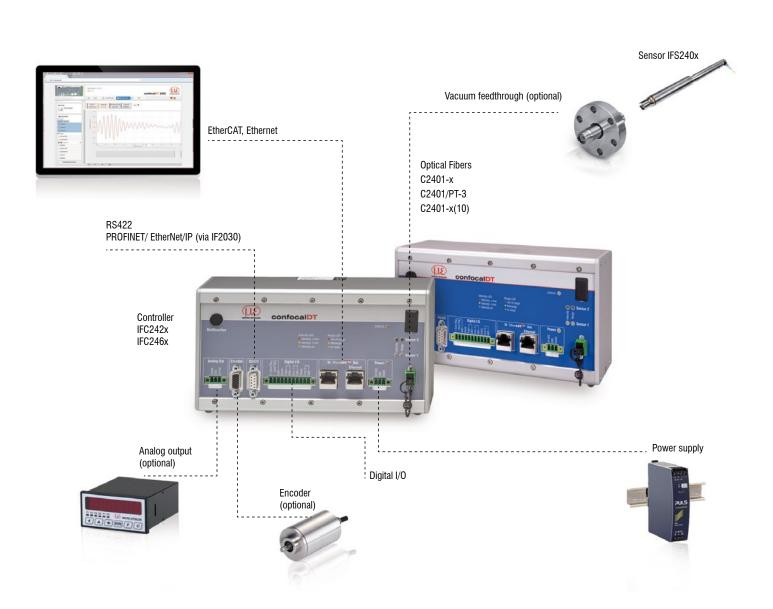
#### Cable concepts for every application

The connection options are diverse and can be adapted to your plant or machine concept.



#### The confocalDT system consists of:

- Sensor IFS240x
- Controller IFC24xx
- Fiber optic cable C24xx



## Customer-specific modifications confocalDT

#### Customer-specific modifications

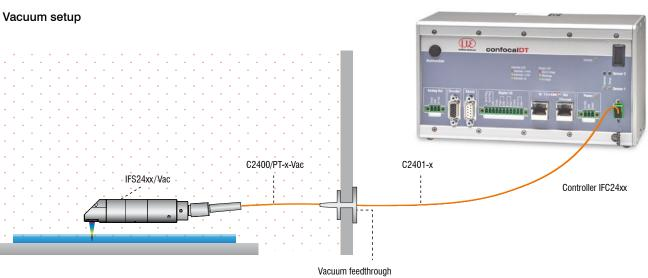
Application examples are often found where the standard versions of the sensors and the controllers are performing at their limits. To facilitate such special tasks, it is possible to customize the sensor design and to adjust the controller accordingly. Common requests for modifications include changes in design, mounting options, customized cable lengths and modified measuring ranges.





#### Possible modifications

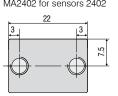
- Sensors with connector
- Cable length
- Vacuum suitability up to UHV
- Specific lengths
- Customer-specific mounting options
- Optical filter for ambient light compensation
- Housing material
- Measuring range / Offset distance

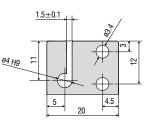


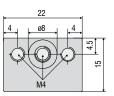
C2405.../Vac (KF or CF flange) C2402.../Vac (KF flange)

## Accessories Mounting adapter

## Accessories: mounting adapter MA2402 for sensors 2402

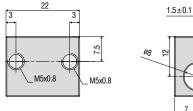


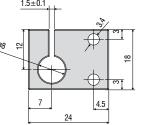


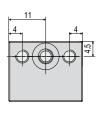


#### Accessories: mounting adapter

MA2403 for sensors 2403

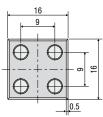


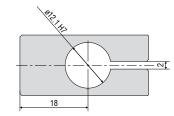


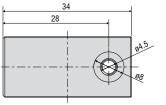


#### Accessories: mounting adapter

MA2404-12 for sensors IFS2404-2 / IFS2404/90-2 / IFS2407-0,1

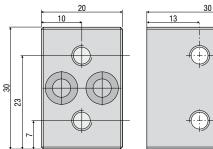


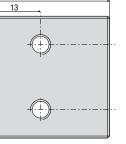


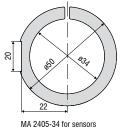


Accessories: mounting adapter MA2400 for sensors IFS2405 / IFS2406 / IFS2407 (consisting of a mounting block and a mounting ring)

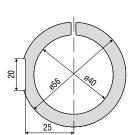
#### Mounting block



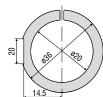




MA 2405-34 for sensors IFS2405-3 IFD2415-3

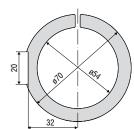


MA 2405-40 for sensors IFS 2405-6

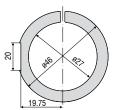


Mounting ring

MA 2406-20 for sensors IFS2406-2,5 IFS2406/90-2,5




MA 2405-54 for sensors IFS2405-10 IFS2407-3 IFD2415-10



MA 2400-27 for sensors IFS2405-0,3 / -1 IFS2406-3 / -10 IFD2411-x IFD2410-x IFD2415-1 20 . 665 36.5

MA 2405-62 for sensors IFS2405-28 / -30

## Accessories Adjustable mounting adapters

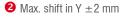


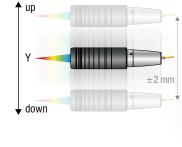
JMA-xx mounting adapter for distance measurements

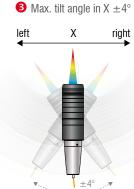
JMA-Thickness mounting adapter for two-sided thickness measurements

The adjustable JMA mounting adapter simplifies the alignment and fine adjustment of confocal sensors. The sensors are integrated and aligned directly in the machine together with the adapter. This corrects, e.g, minor deviations caused by mounting and compensates for tilted measuring objects. With two-sided thickness measurements, the JMA-Thickness mounting adapter supports the fine alignment of the two measuring points.





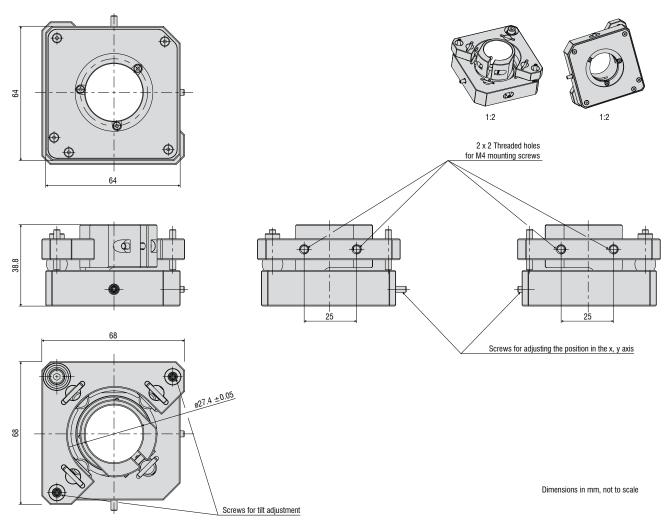






#### Dimensions

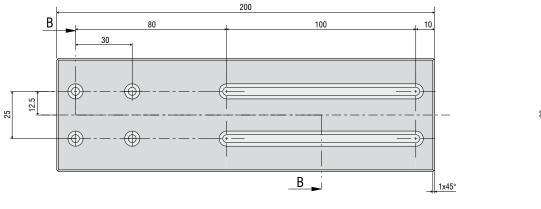
Adjustable mounting adapter JMA

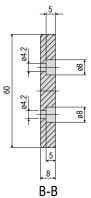


#### Holder for smaller sensor diameters

Sensor holder for JMA-08 Sensor holder for JMA-10 Sensor holder for JMA-12 Sensor holder for JMA-20 A-A 19.8-0.5 A-A А 19.8-0.5 19.8-0.5 А А 19.8-8.5 A-A 1 \_1 1 1 ø20.05<sup>+0.06</sup> ø27.0.3 10.05 12.05 **38.05** <sup>⊥</sup> a27. 027 M4 A-A M4 M4 A А А for M4x6 grub screw, 0441074 for M4x6 grub screw, for M4x6 grub screw, 0441041 0441041

#### Mounting plate JMP for JMA-Thickness





### Accessories Mounting adapter for individual sensors

Manual adjustment mechanism for easy and fast adjustment

Optimal sensor alignment for best possible measurement results

Ideally suitable for machine integration

Particularly for high resolution sensors with a small tilt angle, perpendicular installation is required. The JMA-xx mounting adapter enables fine alignment of the sensor to the target via the simple adjustment mechanism. This makes it easy to compensate for minor mounting deviations or tilted measuring objects.

#### = 1 JMA-xx

I sensor holder for smaller diameters (not with JMA-27)

dilitin

- I hexagon screwdriver for positioning
- Assembly instructions

#### Scope of supply

Model		JMA-08	JMA-12	JMA-20	JMA-27	
Tilling range	Х	±4° (continuously adjustable)				
Tilting range	Υ	±4° (continuously adjustable)				
Chitting range	Х	±2 mm (continuously adjustable)				
Shifting range	Υ	±2 mm (continuously adjustable)				
Shock (DIN EN 60068-2-27)		15 g / 6 ms in XYZ axis, 1000 shocks each				
Vibration (DIN EN 60068-2-6)		2 g / 20 … 500 Hz in XYZ axis, 10 cycles each				
Adjustment mechanism		Screw setting mechanism via M3x0.25 screw with hexagon socket 1.5				
Installation		2x 2 mounting holes for M4x1				
Sensor mounting		Radial clamping for ø 8 mm	Radial clamping for ø 12 mm	Radial clamping for ø 20 mm	Radial clamping for ø 27 mm	
Compatibility		confocalDT: IFS2403 series	confocalDT: IFS2404-2 IFS2407-0,1 IFS2407-0,8	confocalDT: IFS2406-2,5/VAC interferoMETER: IMP-TH70	confocalDT: IFS2405-0,3 IFS2405-1 IFS2406-3 IFS2406-10 IFD2411-x	

#### Application examples:

#### Alignment

Subsequent correction of the mounting position



Compensates for incorrect target position



#### Positioning

Shifting the sensor to target area



## Accessories Mounting adapter for two-sided thickness measurements

dululul

Optimal alignment of the optical axes enables high precision in two-sided thickness measurements

Pre-assembled for easy installation and fast commissioning

Ideally suitable for machine integration

For two-sided thickness measurements, the JMA-Thickness mounting adapter supports the alignment of the measuring points to one another. This means that the measuring points are arranged absolutely congruent to each other so that the sensors are positioned exactly on an optical axis. This prevents measurements at an offset and a reliable measurement result is achieved with the highest possible precision.

When delivered, the two mounting adapters are pre-mounted on a mounting plate and aligned with one another. This simplifies installation and the measuring system can be put into operation more quickly. After installation into the machine, the plate can be removed, if necessary.

#### Scope of supply

- = 2 JMA-xx
- I JMP mounting plate
- 1 hexagon screwdriver 1.5 mm
- 1 Allen wrench 2.5 mm
- 1 Allen wrench 3.0 mm
- 1 Assembly instructions
- 2 optional reducing sleeves

(depending on the package and the corresponding sensor)

Model	JMA-Thickness	-08	-12	-20	-27
Shock (DIN	EN 60068-2-27)		15 g / 6 ms in XYZ axi	is, 1000 shocks each	
Vibration (D	IN EN 60068-2-6)		2 g / 20 500 Hz in XY	/Z axis, 10 cycles each	
Adjustment mechanism		S	crew setting mechanism via M3x0	.25 screw with hexagon socket 1.5	5
Sensor mou	unting	Radial clamping for ø 8 mm	Radial clamping for ø 12 mm	Radial clamping for ø 20 mm	Radial clamping for ø 27 mm
Compatibility		confocalDT: IFS2403 series	confocalDT: IFS2404-2 IFS2407-0,1	confocalDT: IFS2406-2,5/VAC interferoMETER: IMP-TH70	confocalDT: IFS2405-0,3 IFS2405-1 IFS2406-3 IFS2406-10 IFD2411-x

#### More precision with two-sided thickness measurements



With JMA-Thickness: Measures exactly at the opposite position



Without JMA-Thickness: Incorrect thickness measurement with vibrations



With JMA-Thickness: Sensors are on one optical axis – provides stability even with vibrating objects



#### Without JMA-Thickness: Sensors positioned incorrectly – no thickness measurement possible



With JMA-Thickness: Optimal positioning support – object visible for both sensors

### Accessories Cables and connectors

#### Software

IFD24xx-Tool Software demo tool included

#### Light source accessories

IFL2422/LED	Lamp module for IFC2422 and IFC2466
IFL24x1/LED	Lamp module for IFC2421 and IFC2465

#### Optical fiber extension for sensors

CE2402 cable with 2x E2000/APC connectorsCE2402-xExtension for optical fiber (3 m, 10 m, 13 m, 30 m, 50 m)CE2402/PT3-xOptical fiber extension with protection tube for mechanical stress

CE2402/P13-X	Oplical liber extension with protection tube for mechanical stres
	(3 m, 10 m, customer-specific length up to 50 m)

#### Optical fibers for IFS2404/IFS2404-2 and IFS2404/90-2 sensors

C2404-x	Optical fiber with FC/APC and E2000/APC connectors
	Fiber core diameter 20 $\mu$ m (2 m)

#### Optical fibers for IFS2405/IFS2406/2407-0,1/ IFS2407-3/IFD2411-x sensors

C2401 cable with FC/APC and E2000/APC connectors

C2401-x	Optical fiber (3 m, 5 m, 10 m, customer-specific length up to 50 m)
C2401/PT3-x	Optical fiber with protection tube for mechanical stress
	(3 m, 5 m, 10 m, customer-specific length up to 50 m)
C2401-x(01)	Optical fiber core diameter 26 $\mu$ m (3 m, 5 m, 15 m)
C2401-x(10)	Drag-chain suitable optical fiber (3 m, 5 m, 10 m)

#### C2400 cable with 2x FC/APC connectors

C2400-x	Optical fiber (3 m, 5 m, 10 m, customer-specific length up to 50 m)
C2400/PT-x	Optical fiber with protection tube for mechanical stress
	(3 m, 5 m, 10 m, customer-specific length up to 50 m)
C2400/PT-x-Vac	Optical fiber with protection tube suitable for use in vacuum
	(3 m, 5 m, 10 m, customer-specific length up to 50 m)

#### Cables for IFD2410 /2415 sensors

PC2415-x	Supply/interface cable, drag-chain suitable,
	3 m, 6 m, 9 m, 15 m
PC2415-x/OE	Supply/interface cable open ends, drag-chain suitable,
	3 m, 6 m, 9 m, 15 m
PC2415-1/Y	Supply/interface cable Y, open ends and RJ45 plug,
	drag-chain suitable, 1 m
SC2415-x/OE	Multifunction cable, open ends, drag-chain suitable,
	3 m, 6 m, 9 m, 15 m

#### Cables for IFD2411 sensors

SC2415-x/OE	Multifunction cable, open ends, drag-chain suitable, 3 m, 6 m, 9 m, 15 m
C2401-x	Optical fiber (3 m, 5 m, 10 m, customer-specific length up to 50 m)



Optical fiber C2401-x



Optical fiber with coating C2401/PT3-x



Drag-chain suitable optical fiber C2401-x(10)

#### Optical fibers for IFS2407/90-0,3 sensors

C2407-x Optical fiber with DIN connector and E2000/APC (2 m, 5 m)

#### Vacuum feedthrough

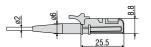
C2402/Vac/KF16	Vacuum feedthrough with optical fiber, 1 channel, vacuum side FC/APC
	non-vacuum side E2000/APC, clamping flange KF 16
C2405/Vac/1/KF16	Vacuum feedthrough on both sides FC/APC socket, 1 channel,
	clamping flange type KF 16
C2405/Vac/1/CF16	Vacuum feedthrough on both sides FC/APC socket, 1 channel,
	flange type CF 16
C2405/Vac/6/CF63	Vacuum feedthrough FC/APC socket, 6 channels,
	flange type CF 63

#### Other accessories

SC2471-x/USB/IND	Connector cable IFC2461/71, 3 m, 10 m, 20 m
SC2471-x/IF2008	Connector cable IFC2461/71-IF2008, 3 m, 10 m, 20 m
PS2020	Power supply 24V / 2.5A
EC2471-3/OE	Encoder cable, 3m
IF2030/PNET	Interface module for PROFINET connection
IF2030/ENETIP	Interface module for EtherNet/IP connection

#### Optical fiber

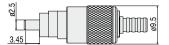
Temperature range : -50 °C to 90 °C Bending radius: 30/40 mm

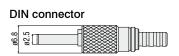


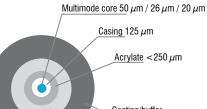
E2000/APC standard connector



#### FC/APC standard connector







Coating/buffer PVC: polyvinyl chloride

Strain relief PVDF: polyvinylidene fluoride

### Accessories Interface modules

Module	IFC2410	IFC2411	IFC2415	IFC242x	IFC246x
IF2001/USB Single-channel RS422/USB converter cable	~	~	~	~	~
IF2004/USB RS422/USB converter to convert up to 4 digital signals to USB	0	0	0	~	~
IF2008/ETH Interface module for Ethernet connection for up to 8 sensors	0	0	0	~	~
IF2008PCIE Interface card for multiple sensor signals; analog and digital interfaces	$\otimes$	0	0	~	~
IF2035/PNET Interface module for Industrial Ethernet connection (PROFINET)	$\otimes$	0	$\otimes$	~	~
IF2035/ENETIP Interface module for Industrial Ethernet connection (EtherNet/IP)	$\otimes$	0	0	~	~

#### IF2001/USB converter RS422 to USB

The RS422/USB converter converts the digital signals of a confocal controller into a USB data packet. The sensor and the converter are connected via the RS422 interface of the converter. Data output is done via USB interface. The converter loops through further signals and functions such as laser on/off, switch signals and function output. The connected controllers and the converter can be programmed through software.

#### Special features

- Robust aluminum housing
- Easy sensor connection via screw terminals (plug and play)
- Conversion from RS422 to USB
- Supports baud rates from 9.6 kBaud to 12 MBaud





#### IF2004/USB: 4-channel converter from RS422 to USB

The RS422/USB converter is used for transforming digital signals of up to four confocal controllers into USB data signals. The converter has four trigger inputs and a trigger output for connecting additional converters. Data is output via an USB interface. The connected controllers and the converter can be programmed through software. The COM interfaces can be used individually and can be switched.

#### Special features

- 4x digital signals via RS422
- 4x trigger inputs, 1x trigger output
- Synchronous data acquisition
- Data output via USB





#### IF2008/ETH IF2008/ETH Interface module for Ethernet connection with up to 8 sensors

The IF2008/ETH integrates up to eight sensors and/or encoders with an RS422 interface into an Ethernet network. Four programmable switching in-/outputs (TTL and HTL logic) are available.

10 indicator LEDs directly on the module show both the channel and the device status. In addition, acquisition and output of data via Ethernet is in addition performed at high speeds up to 200 kHz. Parameter setting of the interface module can be easily done via the web interface.




#### IF2008PCIe/IF2008E

#### Interface card for synchronous data acquisition

Absolute synchronous data acquisition is a decisive factor for the deflection or straightness measurement using several controllers. The IF2008PCIe interface card is designed for installation in PCs and enables the synchronous acquisition of four digital sensor signals and two encoders. The data is stored in a FIFO memory in order to enable resource-saving processing in blocks in the PC. The IF2008E expansion board enables to detect in addition two digital controller signals, two analog controller signals and eight I/O signals.

#### Special features

- IF2008PCIe Basic printed circuit board: 4 digital signals and 2 encoders
- IF2008E Expansion board: 2x digital signals, 2x analog signals and 8x I/O signals



#### IF2035

#### Interface module for Industrial Ethernet connection

The IF2035 interface modules are designed for easy connection of Micro-Epsilon sensors to Ethernet-based fieldbuses. The IF2035 is compatible with sensors that output data via an RS422 or RS485 interface and supports the common Industrial Ethernet protocols EtherCAT, PROFINET and EtherNet/IP.

These modules operate on the sensor side with up to 4 MBd and have two network connections for different network topologies. In addition, the IF2035-EtherCAT offers a 4-fold oversampling function, which enables faster measurements than the bus cycle allows, if required. Installation in control cabinets is via a DIN rail.



### Sensors and Systems from Micro-Epsilon



Sensors and systems for displacement, distance and position



Optical micrometers and fiber optics, measuring and test amplifiers



Sensors and measurement devices for non-contact temperature measurement



Color recognition sensors, LED analyzers and inline color spectrometers



Measuring and inspection systems for metal strips, plastics and rubber



3D measurement technology for dimensional testing and surface inspection



MICRO-EPSILON Headquarters Koenigbacher Str. 15 · 94496 Ortenburg / Germany Tel. +49 (0) 8542 / 168-0 · Fax +49 (0) 8542 / 168-90 info@micro-epsilon.com · www.micro-epsilon.com